



## Welcome to Swift UK's No.1 brand for leisure vehicles

We are the UK's largest manufacturer of touring caravans, motorhomes and holiday homes. We've grown from simple foundations back in 1964, when our founder Ken Smith built his first touring caravan, to become the UK's number one leisure vehicle brand.

Our philosophy is to build leisure vehicles that are at the heart of your holiday, whether that be nestled in the countryside or by the sea, searching out active pursuits or simply enjoying a quieter pace of life. With a lifetime of memories waiting to be made, it's time to find your ultimate caravan!

#### Contents

The Swift Difference	4	Full features	24
SMART Construction	6	Technical specification	26
Introducing Challenger Exclusive	9	Swift Command	28
Highlights	10	My Swift Life	30
Furnishing scheme	22	Swift Owners Clubs	31

# Introducing The Swift Difference

There's no better feeling than stepping into your caravan for a relaxing getaway. We've dedicated countless hours of research and development to ensure that every detail of your caravan is built to last and luxuriously comfortable, so you can get on with the important things in life – creating memories and enjoying unforgettable holidays.

Only when you choose Swift can you enjoy this exclusive package of benefits, as part of our Swift Difference.





#### **SMART construction**

The UK's leading modern construction system with 'PURe' timberless framing that's impervious to water.

### **Efficient living**

Swift caravans are engineered with efficiency at its core - from low energy LED lighting to an aerodynamic exterior for better fuel consumption and safer towing.




#### Long term warranties

Extra reassurance with multiple warranties including an industry leading 10 year bodyshell warranty.\*



#### **Supreme comfort**

Enjoy an exceptional night's sleep with a Duvalay mattress fitted to all fixed beds and exclusive to Swift.



#### **Expert training**

Launched in 2015, The Swift Academy provides our employees with the opportunity to develop their skills at every stage of their career, encouraging our employees to reach their full potential. We have invested in the Swift Academy because we believe in our people and want to demonstrate our commitment to their development.



#### All year freedom

Swift caravans are tested to the extreme in a cold chamber to ensure they can keep you warm and comfortable whatever the weather.



#### **Extensive Choice**

With over thirty models across our three caravan ranges, there is a huge choice to suit most budgets and tastes at weights suitable for a variety of tow cars - all supported by the UK's largest dealer network. Many ranges have a selection of value-added extras to help you customise your caravan.



#### **My Swift Life**

My Swift Life provides owners with a unique personal profile, where you can access information that's specific to your caravan or motorhome, including; outstanding warranty claims, service information and a direct line into our Swift customer experience team.



#### **Pioneers**

Innovation is our passion. We continually push the boundaries and utilise state-ofthe-art design and construction techniques to ensure our products look sensational, work intuitively and function efficiently. Swift Command\*, a product of innovative thinking, monitors and controls onboard systems via a user-friendly panel and smartphone app.

\*Range specific



## Celebrating a decade of excellence with **Smart Construction**

As the trailblazer in the leisure vehicle industry, we have consistently raised the bar with our unwavering commitment to research and innovation.

This season, we are thrilled to commemorate a significant milestone - a decade of SMART Construction!

Providing you with peace of mind, SMART is an ingenious blend of materials and construction techniques that guarantee enhanced structural integrity, improved insulation and all-important weather resistance - ensuring your investment will stand the tests of touring and help retain your caravan's residual value.

#### **PURe Polyurethane** framework

The strong timberless body frame uses 'PURe', a tough, hard polyurethane based product that is totally impervious to water, ensuring the longevity of your caravan.

#### **Polystyrene core**

For ensured accuracy, lightweight polystyrene is cut to shape using the latest water jet technology. With 22mm polystyrene used in the side walls, and 28mm used in the roof, all Swift caravans meet the Grade 3 thermal properties needed for year-round adventures.

#### Strong

The strong timberless body frame uses 'PURe', a tough, hard polyurethane based product, that is totally impervious to water and has been proven through use.



#### Modern

SMART uses modern materials produced using cutting-edge technology and has been developed to ensure the exterior profiles maintain the modern desirable looks our caravans are renowned for.



#### Aerodynamic

We continue to lead the way in aerodynamics using Computational Fluid Dynamics to help shape the bodyshell for better fuel consumption and safer towing.



#### Resilient

Our GRP outer and inner skins. GRP is more impact resistant than aluminium and can be easily repaired, ensuring long lasting good looks, securing your investment for the future.



#### Tested

Extensive safety and durability testing at the Millbrook track, and cold chamber testing down to minus 15°C and beyond puts prototypes through conditions most products will never have to experience in a lifetime.

#### GRP

Manufactured on-site at Swift, our GRP (Glass Reinforced Plastic) is a robust and resilient material. The outer and inner GRP skins are the same thickness, creating a balanced panel, to allow the caravan to expand and contract in different climatic conditions. Plus. GRP's impact and scratch-resistant qualities ensure long-lasting good looks that in turn help to hold the residual value of your caravan.

Unlike other manufacturers, our GRP inner skin does not use any jointing tape - all Swift caravans have a jointless sealing in the walls, and are embellished with wallpaper finishes.

#### Roof

Polyurethane framework

olystyrene core

GRP outer skil

0.....

The outer layer of the hail-resistant roof is fully bonded with woven white GRP. All Swift caravans are built with increased roof strength to allow for any additional features including air conditioning and satellite dishes (model specific).



SWIFT

#### Floor

Each Swift caravan floor features black woven heavy-duty GRP to the underside which is insulated with 35mm Ravatherm, while the inner layer is manufactured from 9mm marine grade plywood to provide strength to the floor.





## Introducing Challenger Exclusive

New for 2024, Challenger Exclusive is an enhanced version of Challenger SE, featuring additional premium features to make this range extra special.

Inside, Challenger Exclusive embraces sophistication with its sleek lines and impeccable finishes. In the lounge, Swift AirWave cushioning is wrapped in the stain resistant Willow soft furnishing scheme and finished with superior automotive stitching, whilst the latest in technology is at your fingertips for easy control of the onboard systems.

Outside, the enhanced exterior graphics and diamond cut alloy wheels not only showcase its exclusivity but also ensure that heads turn as you arrive at your destination.

With nine, two to six berth layouts to choose from, including layouts from the spacious 8ft-wide range, there's a model tailored to every taste and preference.

## Relax and unwind

#### Comfy living

Willow soft furnishing scheme finished with superior automotive stitching, and Sangallo Elm woodgrain with Grau and Tora Tela features.

#### More space

Challenger Grande Exclusive features a spacious front lounge with an extra seven inches between seats (compared to Challenger Exclusive).

#### Plentiful storage

Useful front chest featuring a soft close drawer and convenient slide-out extending top.

#### Seating and sleeping comfort

Swift AirWave cushioning for greater seating and sleeping comfort.

**TV point** TV point with 230V, 12V and aerial sockets (multiple points in selected models)

**Scratch resistant floor** Grey French Oak effect, high impact, scratch resistant floor.

**LED lighting** Low energy LED lighting throughout, including under counter lighting in the kitchen.











## Home from home cooking

**Fully equipped kitchen** Thetford thermostatic oven and grill with a three-burner gas hob and an electric hot plate, finished with cast iron frets. Plus, a flatbed microwave.

#### Fridge freezer

Dometic (Series 10) 133 litre fridge with a freezer compartment (98 litre on 560 and 580).

#### Omnivent

Draw fresh air in or pull cooking odour out with the kitchen omnivent.

#### Extra touches

Soft close kitchen drawers and two pull-out wire baskets, ideal for storing fruit and vegetables.

## Luxurious extras

#### Swift Command

Control and monitor onboard systems with the 7" LCD Swift Command control panel.

#### Swift Command Tracker

For peace of mind, you can subscribe to the Thatcham Category S7 approved pro-active tracker to add extra security to your Challenger Exclusive.

#### Integrated Wi-Fi

Stay connected with onboard 4G Wi-Fi.

#### Wireless charging

Recharge your phone on the wireless charging pad for a neater living space.

#### Panoramic sunroof

Panoramic front sunroof incorporating fully integrated curved blind system, recessed lighting and speakers.

#### Luxury curtains

Luxury curtains to front windows complemented by stylish wall pads.











## Luxurious Bedroom

#### Luxurious mattress

Exclusive lightweight Duvalay Duvalite™ Gravity Luxe mattress for a great night's sleep.

#### Extra touches

Fixed beds are fitted with a full height headboard and aluminium bed frames to maximise strength and storage space.

#### Wardrobes

Wardrobes with mirrored doors (mirrors model specific).

#### Easy access storage

External luggage door on both sides of rear island bed to access underbed storage (560, 560L, 650 & 650L).

#### Blinds and flysceens

Pleated blinds and flyscreens to all windows.

## **Practical and** premium

#### Washroom

Redesigned washroom incorporating shower console and durable shower tray.

#### Power shower

Ecocamel Jetstorm showerhead with on/off button for a powerful shower that uses less water.

#### Toilet

Thetford toilet with electric flush and 18 litre wheeled waste tank.

#### Boutique touches

Stylish handleless furniture, chrome effect swivel spout vanity tap, additional towel ring (model specific), shower hanging rail (model specific), and towel rail above radiator (model specific).















## Designer looks

**Stylish exterior** Streamlined aerodynamic profile complete with exclusive graphics and a stylish grey side wall décor.

### **Diamond alloy wheels** Full Diamond Cut Edge alloy wheels for a refined look.

#### Awning light

For extra light at night, an additional awning light is fitted to the offside.

#### External amenities

External cold water shower point, external TV point and external BBQ point. Plus, 100W solar panel for off-grid adventures.


#### LED lighting

Exclusive LED rear light clusters, LED high level marker and brake light to provide better visibility in poor weather.

## Furnishing scheme

Featuring a palette of light, natural hues, the Willow soft furnishing scheme fitted in Challenger Exclusive is stain resistant and offers an airy and calming interior.


Adding a touch of contrast, the Sangallo Elm woodgrain complements the light décor, while chrome detailing in the upper locker doors instil a modern flare.





#### Cushion



# Wallboard

















**Furnishing scheme** 

#### **Challenger Exclusive** Full features

#### **Exterior & Construction**

- European Whole Vehicle Type Approval ensures compliance with strict weight, dimension and safety regulations
- AL-KO galvanised steel chassis with Euro-axle
- Overall body width 2.28m/7'6" (Challenger Exclusive)
- Overall body width 2.45m/8'0" (Challenger Grande Exclusive)
- EN1645 Grade 3 classification for heating and thermal insulation confirmed by cold chamber testing
- SMART construction with GRP body panels:
- Strong, moisture proof 'PURe' polyurethane timber-less framed body shell with polystyrene insulation core (25mm in sidewalls, 32mm in roof)
- Robust balanced panel side walls with GRP outer and inner skin
- 44mm 'sandwich' floor construction with GRP outer skin, ply upper and high rigidity Ravatherm core
- Hail resistant exterior GRP roof, fully bonded for extra strength and flatness
- Sweeping front panel in GRP with triple flush fitting opening windows and exclusive LED front marker lights
- Full height GRP rear panel
- Streamlined aerodynamic profile
- Contrasting grey GRP sidewall with stylish exterior graphics scheme
- Exclusive LED rear light clusters, LED high level marker and brake light which provide better visibility in poor weather
- LED side marker running lights
- LED awning light with key fob control
- Offside LED awning light

24

- Surface mounted impact resistant skirt system
- Full Diamond Cut Edge alloy wheels
- Steel spare wheel
- Wheel lock(s)
- Heavy duty corner steadies
- Rain guards
- High tyre rating a load margin is included in the tyre specifications
- High quality jockey wheel
- 13-pin Jaeger 12V car connector
  AL-KO Euro overrun device with two-
- way assisted handbrakeAL-KO carabiner breakaway cable
- Shock absorbers for a smoother towing experience
- Step-on hitch cover for easy cleaning of front windows
- Chrome effect two part grab handles to front and rear
- 100W roof mounted solar panel
  230V mains socket
- Truma mains waterline for connection to tap
- Aerial point in battery box for portable satellite dish connection
- BBQ point and connector
- External cold water shower point
  External TV point
- External I v point
- Exterior access battery box with mains electric inlet (battery not included)
- External service doors access under nearside front bed and fixed beds (model specific)
- Carbon effect easy access gas locker door with single lever three point locking
- Bulkhead mounted regulator suitable for use with either propane or butane bottles
- Fully double-glazed opening windows

- Screen printed windows with graphite grey tint
- Semi-recessed body colour awning rail on both sides
- Fixing bars for optional Thule rear mounted cycle rack (Elite G2)
- Grey exterior one-piece door with magnetic stay, interior moulded liner, chrome handle, window with blind, and bin with dust pan and brush
- Entrance step

#### Living, Relaxing & Sleeping

- 1.95m (6'5") headroom
- Willow soft furnishing scheme
- Sangallo Elm woodgrain with Grau and Tora Tela features
- Upper locker doors featuring Sand Grey panelling and chrome detailing
- Grey French Oak effect, high impact, scratch resistant floor lino
- Large retained embroidered
   entrance mat
- Panoramic front sunroof incorporating fully integrated curved blind system, recessed lighting and speakers
- Luxury curtains to front windows complemented by stylish wall pads (except washroom and bunk bed areas)
- Twin curtain track for improved hanging and ease of use
- Sectioned removable and bleachable carpets for flexibility (except washroom)
- Two large scatter cushions
- Swift AirWave cushioning for greater seating and sleeping comfort, and maintains shape
- Seat and backrest ventilation boards
- Beech slat seat and bed bases for extra comfort with sprung hinged tops for easy access (Challenger Exclusive)

- Bed make-up system with slats retained on track (Challenger Exclusive)
- Easy Accuride bed makeup system on front beds with beech slat seat and bed bases with fully opening hinged tops for extra comfort and easy access (Challenger Grande Exclusive)
- Exclusive Duvalay Duvalite Gravity Luxe mattress offering superior comfort and firm support (model specific)
- Fixed beds with aluminium bed frames to maximise strength and storage space (model specific)
- Full height headboards to fixed beds
- Wardrobes with mirrors (mirrors model specific)
- Midi-Heki rooflight with flyscreen and adjustable concertina blind in lounge
- Mini-Heki rooflights with flyscreens and adjustable concertina blinds in kitchens and bedrooms (model specific)
- Door flyscreen with easy concertina action
- Pleated blinds and flyscreens to all windows

#### **Cooking & Eating**

- Thetford thermostatic oven and grill with oven light, plus three-burner gas hob and one electric hot plate, all with electronic ignition. Hob features cast iron frets and a glass lid with auto gas shut-off functionality
- Flatbed ventilated microwave oven with digital controls
- Dometic (Series 10) 98 litre under counter fridge with electronic ignition incorporating 12 litre removable freezer compartment (560 & 580)

- Dual hinged Dometic (Series 10) 133 litre tall slimline fridge with electronic ignition incorporating 12 litre removable freezer compartment (480 & 650 & Grande models)
- Omnivent in kitchen area
- Soft close drawers
- Foldaway kitchen worktop extension (model specific)
- Removable drainer and food grade nylon chopping board nestle together for easy storage in dedicated location
- Kitchen acrylic splashback
- Washing up bowl
- Beige stone effect worktop
- Durable stainless steel kitchen sink with enhanced chrome effect swivel spout tap
- Two pull-out wire baskets in kitchen cupboard
- Two cutlery drawers on smoothaction steel runners (model specific)
- Chrome finish crockery rack
- Freestanding table

#### Washing

- Washroom incorporating shower console and durable shower tray (layout specific)
- Stylish handleless furniture
- Shower bi-fold door retained on track for improved access (480, 580, 580 Grande 670)
- One piece 'Vellamo' shower cubicle with curved sliding door (560, 560L, 635, 650 & 650L)
- Ecocamel Jetstorm showerhead with on/off button for a powerful shower that uses less water
- Chrome effect swivel spout vanity tap
- Thetford toilet with electric flush and 18 litre wheeled waste tank
- Midi-Heki rooflight (layout specific)

- 31mm thick washroom door with domestic style lock and handle
- Washroom additional towel ring (model specific)
- Washroom shower hanging rail (model specific)
- Towel rail above radiator (model specific)
- Washroom storage shelf (480 & 580)

#### Storage

- Double sided luggage door to access rear island fixed bed (560, 560L, 650 & 650L)
- Useful front chest featuring a soft close drawer and convenient slideout extending top
- Positive overhead locker catches for secure storage on the move with chrome handles
- Upper front corner opening lockers for extra storage
- Seat bases featuring spaceframe construction with full front access and space for larger items
   Washroom storage units

#### Heating & Utilities

- Exclusive Swift Command control system with large 7" LCD colour touchscreen panel with improved user interface and functionality featuring;
- Integrated DAB and FM radio tuning and sound setting control
- Simple controls for monitoring and managing
   Power
- Battery selection, battery level meter and power usage
- 230V AC load limiter (settable between 5 amps & 16 amps)
- Solar panel charging levels (where fitted)

- Heating control of Alde heating systems
- Environment monitoring with internal and external temperature and internal humidity levels
- Selected lighting control with soft-start dimming
- Air-conditioning compatible with Dometic and Truma (dealer fit option, model dependent)
- Refrigeration control and monitoring via Cl-bus connection (except 560 & 580)
- **NEW** Swift Command app with Bluetooth connectivity when with the vehicle, to manage and monitor key vehicle functions from your mobile device including power, heating and selected lighting
- Swift Command app, to control and monitor when away from your vehicle (subject to Wi-Fi or GSM network coverage)
- Includes the useful 'Places of Interest' feature including 'Campsites' from the Camping & Caravanning Club and Swift dealership locations
- View location history along with system information
- Add Thatcham category S7 tracking for £100 per year
- On-board 4G Wi-Fi
- Alde radiator central heating and water heating with daily programming with LCD touchscreen control and choice of 1kW, 2kW or 3kW setting
- Digital programmable controller for heating and hot water
- Areas under beds and seats, and washroom areas warmed by Alde perimeter radiators
- On board 30 litre fresh water tank (twin axles only)

- High flow rate onboard pump with chrome effect taps for reliable, high performance water supply
- Onboard semi-rigid fresh water pipes
- Large bore underslung rigid waste pipes
- Isolation taps for gas appliances
- Fully protected mains electric system
- 25 metre mains hook-up cable
- 25 amp switchmode charger/ transformer
- Wireless phone charging pad in lounge
- Low energy LED lighting throughout interior including:
- Downlights in lounge
- Under counter lighting in kitchen
- Over locker lighting
- Adjustable under locker LED spotlights with USB points
   Illuminated pelmets above side windows
- Strip lights above wardrobes
- A minimum of four 230V sockets throughout with twin USB points for easy charging of portable devices
- Chrome effect socket and switch surrounds
- Branded FM/DAB Radio with USB, Bluetooth connectivity and auxiliary input
- Status 570 directional digital / analogue TV/ FM aerial and booster
- TV point with 230V, 12V and aerial sockets (multiple points in selected models)

#### Safety & Security

- Convenient one-key high security locks
- Dead lock facility on entrance door for added security
- VIN CHIP<sup>™</sup> identification system concealed within construction to deter theft and aid quick recovery
- CRiS identity number labels on windows and caravan chassis
- Passive infra-red alarm system with tilt sensor and key fob operation
- AL-KO ATC trailer stability control
- AL-KO Secure wheel lock
- AKS 3004 stabiliser
- Side lift jack and brackets
- Smoke alarm
- Carbon monoxide alarm

#### **Customer Service**

• 10 year manufacturer-backed bodyshell warranty

#### Options

#### Dealer fit

- Wrap-around front seating in addition to drawer chest
- Weight plate upgrade (model dependent)
- Roof mounted air conditioning unit (model dependent)
- Yuasa YBX Active Leisure & Marine L36 battery
- Thule rail mounted rear cycle rack Elite G2

## Challenger Exclusive

Challenger Exclusive	480	560	580	650	
Specification	<ul> <li>№ 1</li> <li>№ 1</li></ul>	Î Î Î Î Î Î         Î	Î Î Î Î Î Î         Î Î Î Î Î Î         Î <th><ul> <li>№ № №</li> <li>№ № №</li> <li>№ № №</li> <li>№ №</li> <li>№</li></ul></th>	<ul> <li>№ № №</li> <li>№ № №</li> <li>№ № №</li> <li>№ №</li> <li>№</li></ul>	
Berths	2	4	4	4	
Number of axles	$\gamma \gamma 1 \gamma \gamma$		$\gamma \gamma \gamma \gamma$	2	
Internal length (at bed box height)	4.98m / 16'4"	5.93m / 19'5"	5.93m / 19'5"	6.27m / 20'7"	
Overall width#	2.28m / 7'6"	2.28m / 7'6"	2.28m / 7'6"	2.28m / 7'6"	
Overall height (inc. TV Aerial)#	2.61m/8'7"	2.61m/8'7"	2.61m/8'7"	2.61m / 8'7"	
Maximum internal headroom	1.95m / 6'5"	1.95m / 6'5"	1.95m / 6'5"	1.95m / 6'5"	
Overall length#	6.68m / 21'11"	7.63m / 25'0"	7.63m / 25'0"	7.98m / 26'2"	
Awning A/A dimension	9.37m / 30'9"	10.32m / 33'10"	10.32m / 33'10"	10.59m / 34'9"	
Mass in Running Order (inc. tolerance)	1315kg / 25.9cwt Est	1474kg / 29.0cwt Est	1456kg / 28.7cwt Est	1607kg / 31.6cwt Est	
Maximum Technical Permissible Laden Mass	1442kg / 28.4cwt Est	1631kg / 32.1cwt Est	1613kg / 31.8cwt Est	1767kg / 34.8cwt Est	
Total user payload	127kg / 2.5cwt	157kg/3.1cwt	157kg/3.1cwt	160kg/3.1cwt	
Personal effects payload	127kg / 2.5cwt	157kg/3.1cwt	157kg/3.1cwt	160kg/3.1cwt	
Factory fit options	0.0kg / 0.0cwt	0.0kg / 0.0cwt	0.0kg / 0.0cwt	0.0kg / 0.0cwt	
Tyre size	185 R14C 102Q	195/70 R15C 104 R	195/70 R15C 104 R	185/70 R14 88 T	
Thermal insulation grade	THREE	THREE	THREE	THREE	
BED SIZES					
Front double	200cm x 186cm / 6′7″ x 6′1″	200cm x 168cm / 6'7" x 5'6"	200cm x 168cm / 6'7" x 5'6"	200cm x 156cm / 6'7" x 5'1"	
or front nearside single	181cm x 67cm / 5'11" x 2'2"	( Y Y Y Y		YYY	
and front offside single	171cm x 67cm / 5'7" x 2'2"				
Rear double		192cm x 133cm / 6'4" x 4'4"	185cm x 133cm / 6'1" x 4'4"	192cm x 133cm / 6'4" x 4'4"	
Side fixed lower bunk					
Side fixed upper bunk					

Grande 560 L	Grande 580	Grande 635	Grande 650 L	Grande 670
<ul> <li>№ № №</li> <li>№ № №</li> <li>№ №&lt;</li></ul>	<ul> <li>№ 11 № 1</li> <li>№</li></ul>	<ul> <li>Å Å Å Å Å</li> <li>↓</li> <li>↓</li> <li>Å Å Å Å Å</li> <li>↓</li> <li>↓</li></ul>	<ul> <li>№ № №</li> <li>№ № №</li> <li>№ №&lt;</li></ul>	<ul> <li>№ № № № №</li> <li>№ № № №</li> <li>№ № № №</li> <li>№ № № №</li> <li>№ № №</li> <li>№ №</li></ul>
4	4	4	4	6
1		2	2	2
5.93m / 19'5"	5.93m / 19'5"	6.27m / 20'7"	6.27m / 20'7"	6.27m / 20'7"
2.45m / 8'0"	2.45m / 8'0"	2.45m / 8'0"	2.45m / 8′0″	2.45m / 8'0"
2.61m / 8′7″	2.61m/8′7″	2.59m / 8'6"	2.59m / 8'6"	2.59m / 8'6"
1.95m / 6'5"	1.95m / 6'5"	1.95m / 6'5"	1.95m / 6'5"	1.95m / 6'5"
7.63m / 25'0"	7.63m / 25'0"	7.98m / 26'2"	7.98m / 26'2"	7.98m / 26'2"
10.32m / 33'10"	10.32m / 33'10"	10.59m / 34'9"	10.59m / 34'9"	10.59m / 34'9"
1556kg / 30.6cwt Est	1522kg / 30.0cwt Est	1680kg / 33.1cwt Est	1652kg / 32.5cwt Est	1690kg / 33.3cwt Est
1713kg/33.7cwt Est	1679kg / 33.1cwt Est	1840kg / 36.2cwt Est	1812kg / 35.7cwt Est	1870kg / 36.8cwt Est
157kg/3.1cwt	157kg/3.1cwt	160kg / 3.1cwt	160kg / 3.1cwt	180kg / 3.5cwt
157kg/3.1cwt	157kg/3.1cwt	160kg / 3.1cwt	160kg/3.1cwt	180kg/3.5cwt
0.0kg / 0.0cwt	0.0kg / 0.0cwt	0.0kg / 0.0cwt	0.0kg/0.0cwt	0.0kg / 0.0cwt
195 / 70 R15C 104 R	195 / 70 R15C 104 R	185 / 70 R14 88 T	185 / 70 R14 88 T	185 / 70 R14 88 T
THREE	THREE	THREE	THREE	THREE
0.4				

194cm x 122cm / 6'4" x 4'0"	218cm x 168cm / 7'2" x 5'6"	218cm x 158cm / 7'2" x 5'2"	194cm x 122cm / 6'4" x 4'0"	218cm x 168cm / 7'2" x 5'6"
$\gamma \gamma \gamma \gamma \gamma$	$\gamma \gamma \gamma \gamma \gamma$	í y y y y	$\uparrow$ $\uparrow$ $\uparrow$ $\uparrow$ $\uparrow$	YYYYY
192cm x 143cm / 6'4" x 4'8"	187cm x 133cm / 6'2" x 4'4"	187cm x 133cm / 6'2" x 4'4"	192cm x 143cm / 6'4" x 4'8"	186cm x 122cm / 6'1" x 4'0"
				183cm x 57cm / 6'0" x 1'10"
				183cm x 57cm / 6′0″ x 1′10″



## More control with Swift Command

Available with our Challenger Exclusive and Challenger Grande Exclusive range, Swift Command monitors and controls the onboard systems via a touch screen panel and a smartphone app, so you can always be in control.

With the convenience of your mobile device, you can access the onboard interface using Bluetooth when near your caravan or via your internet connection when remote.

Swift Command enables you to track system levels such as power, temperature, and humidity, and monitor the location of your vehicle. You can even control the heating, activating it for a warm return on colder days.

The app also lets you set up notifications to keep you informed of important functions, such as battery levels, frost alerts and alarm status. Head to the Apple or Android store and search for 'Swift Command'.

Download on the App Store





SUBSCRIBE FOR ONLY £100 PER ANNUM For even greater peace of mind, you can subscribe to the Thatcham Category S7 approved pro-active tracker to add extra security to your vehicle.

Swift Command Tracker by Sargent is monitored by an approved monitoring centre which operates 24 hours a day 7 days a week and provides European coverage and direct police liaison. This system is ready for use, all you need to do is purchase a tracking subscription by visiting www. swiftcommand.co.uk or calling Sargent on 01482 881655.



Create just the right ambience onboard with easily adjustable lighting settings.

0.



## Location and remote features

Connect to your leisure vehicle from anywhere to view its systems information and location.

Conveniently control and monitor your onboard services when away from your vehicle. Water

Keep an eye on your precious water levels so you know in good time when to top-up.

.....

#### Heating

( )

. . . 0

Activate whilst out exploring and enjoy the warmth when you get back.



#### Fridge

Track your energy use and manage your batteries for efficient use of your all important power services. (model specific)

Power

Track your energy use and manage your batteries for efficient use of your all important power services.



My Swift Life



Replacing Connect Direct (our previous customer portal), My Swift Life is now available to all Swift caravan and motorhome owners\*

My Swift Life provides owners with a unique personal profile, where you can access information orders that have been placed on your behalf, by that's specific to your caravan or motorhome, including; outstanding warranty claims, service information and a direct line into our Swift customer ownership. experience team.

Log in to My Swift Life and report faults directly to Swift, enabling us to work together and allowing us to respond more quickly to your needs. Our new platform hosts a variety of information,

product recalls and upgrades, as well as important notifications about our products and services.

Using My Swift Life, you can also view chargeable your Swift dealer or servicing provider, along with any outstanding warranty claims from the date of

What's more, you'll have access to useful tips and our comprehensive "How To" video library, designed to help you familiarise yourself with your Swift caravan or motorhome.

#### Join My Swift Life for all this and more!

- Access to useful "How To" video guides
- Access to personalised information 24/7
- Ability to report faults directly to our customer care team
- Authorised claims passed directly to dealer to speed up the warranty process
- Product upgrades notifications
- Live messaging direct into Swift's customer experience retail team, including direct access to tech support
- Service history reminders
- Useful bulletins and alerts







## Join the Club! **Swift Owners Clubs**

#### Swift Owners Club

The Swift Owners Club is the natural home for owners of Swift Group caravans and motorhomes. Our members come from all walks of life and include families, couples, single and retired people. Everyone, including pets, are welcome!

Joining our Club offers a host of social benefits and is probably one of the best investments you could make. If your caravan or motorhome is a brand owned by the Swift Group, or is an Airstream caravan (Model years 2017, 2018 or 2019), what are you waiting for?





#### loin up!

Scan this QR code to find out more about joining the Swift Owners Club

#### **Sprite Sterling Swift Owners Club**

We are a small, non-profit-making organisation run by unpaid, subscription-paying members. Our activities centre around social rallies for owners of Sterling, Sprite and Swift caravans, dealer specials based on these and older caravans made by Eccles, Sprite Leisure Group or Cl.

We organise temporary weekend 'pop up' sites (rallies) across the country. Many are on fields reserved for rallies.

Members get an exclusive invitation to visit the Swift Group factory every few years.





#### loin up!

Scan this QR code to find out more about joining the Sprite Sterling Swift Owners Club





Join the Swift community



#### Visit our website at swiftgroup.co.uk

This brochure does not constitute an offer by Swift Group Limited (Swift). Swift reserves the right to alter specifications and prices at any time as materials and conditions demand. Distributors and dealers sell Swift products on their own account and not as agents of Swift. Accordingly, they have no authority to bind Swift or to make any representation or undertaking whatsoever on behalf of Swift. Please note, within this brochure, concept imagery may be used and therefore final specifications may be subject to change. Please confirm with your supplying dealer. All props are for photographic purposes only and are not included in the specification. Models shown may be fitted with optional extras. Issued September 2023.

