





Sprite is back for 2022 with the playful accents, tasteful styling and quality fixtures that keep it a family favourite year-on-year. This season brings developments from the upgraded Dometic Series 10 fridge to a simplified control system and dedicated radio, as well as the new two-berth Sprite Compact model, ideal for those new to touring or seeking a lighter vehicle.



#### SPRITE COMPACT



 Int. Length
 3.66m/12'0"

 MRO
 980kg/19.3cwt

 MTPLM
 1094kg/21.5cwt

 Awning
 7.95m/26'1"

Ext. Length

Int. Length

MRO

MTPLM

Awning

Ext. Length

Int. Length MRO

MTPLM

Awning

MRO

MTPLM

Awning Ext. Length

MRO

MTPLM

Awning

MRO

MTPLM

Awning

MRO

MTPLM

Awning

Ext. Length

Int. Length

MRO

MTPLM

Awning

Ext. Length

Int. Length

Ext. Length

Int. Length

Int. Length

Ext. Length

Int. Length

6.05m/19'10"

4.34m/14'3"

8.59m/28'2"

6.45m/21'2"

4.74m/15'7"

8.99m/29'6" 7.54m/24'9"

5.83m/19'2"

1286kg/25.3cwt

1442kg/28.4cwt

10.08m/33'1"

7.54m/24'9"

5.83m/19'2"

1320kg/26.0cwt

1476kg/29.1cwt

10.08m/33'1"

7.54m/24'9"

5.83m/19'2"

1352kg/26.6cwt

1528kg/30.1cwt

10.08m/33'1"

7.98m/26'2"

6.27m/20'7"

1430kg/28.1cwt

1610kg/31.7cwt

10.52m/34'6"

7.98m/26'2"

6.27m/20'7"

1450kg/28.5cwt

1630kg/32.1cwt

10.52m/34'6"

1139kg/22.4cwt

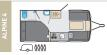
1284kg/25.3cwt

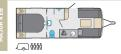
1097kg/21.6cwt

1218kg/24.0cwt

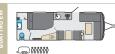
### SPRITE













🚛 ពិព័ត៌ព័ត៌ព







7.54m/24'9" Ext. Length Int. Length 5.83m/19'2" MRO 1390kg/27.4cwt MTPLM 1546kg/30.4cwt Awning 10.20m/33'6" Ext. Length 7.98m/26'2" Int. Length 6.27m/20'7" MRO 1524kg/30.0cwt MTPLM 1704kg/33.5cwt Awning 10.56m/34'8" Ext. Length 7.98m/26'2" Int. Length 6.27m/20'7" MRO 1530kg/30.1cwt MTPLM 1710kg/33.7cwt

10.56m/34'8"

Awning





At every step of production we follow detailed engineering plans displayed on workstation monitors to ensure accuracy and consistency.





#### **7'4"** WIDE **CHALLENGER**



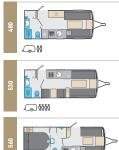
Enhanced with a complete makeover last season, including the stylish Coyote soft furnishing scheme and a major specification upgrade, Challenger offers even further choice, kit and value in 2022. This popular family friendly range is now joined by the new X860 layout, the ever-popular range is as versatile as it is sophisticated.

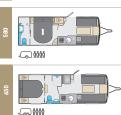
8'1" WIDE **CHALLENGER X** 



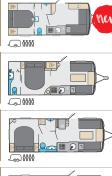
\*Estimate

## CHALLENGER





## CHALLENGER X







#### 6.66m/21'10" Ext. Length Int. Length 4.95m/16'3" MRO 1267kg/24.9cwt 1394kg/27.4cwt MTPLM 9.32m/30'7" Awning 7.00m/23'0" Ext. Length Int. Length 5.29m/17'4" MRO 1330kg/26.2cwt MTPLM 1481kg/29.2cwt 9.66m/31'8" Awning 7.54m/24'9" Ext. Length 5.83m/19'2" Int. Length MRO 1394kg/27.4cwt MTPLM 1550kg/30.5cwt Awning 10.20m/33'6" Ext. Length 7.54m/24'9" 5.83m/19'2" Int. Length MRO 1367kg/26.9cwt MTPLM 1523kg/30.0cwt 10.20m/33'6" Awning Ext. Length 7.98m/26'2" Int. Length 6.27m/20'7" MRO 1549kg/30.5cwt

1709kg/33.6cwt

1504kg/29.6cwt\*

1660kg/32.7cwt\*

7.54m/24'9"

5.83m/19'2"

1460kg/28.7cwt

1616kg/31.8cwt

10.20m/33'6"

7.98m/26'2"

6.27m/20'7"

1621kg/31.9cwt

1781kg/35.1cwt

10.52m/34'6"

7.98m/26'2"

6.27m/20'7"

1639kg/32.3cwt

1799kg/35.4cwt

10.52m/34'6"

10.52m/34'6"

MTPLM

Awning

Ext. Length

Int. Length MRO

MTPLM

Awning

Ext. Length

Int. Length

MRO

MTPLM

Awning

MRO

MTPLM

Awning

Ext. Length

Int. Length

MRO

MTPLM

Awning

Ext. Length

Int. Length







Because caravan floors have to withstand out routine testing before assembly,









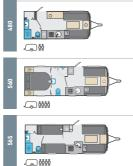


7'6" WIDE

Conqueror, Swift's legendary touring caravan range, is reborn for 2022 with an exquisite new image and high-grade specification. From the sleek, contemporary profile to the business jet-inspired living area with cream high-gloss lockers and atmospheric lighting, the range's premium identity announces itself at every turn across all four models.



### CONQUEROR





Ext. Length 6.59m/21'7" Int. Length 4.98m/16'4" MRO 1351kg/26.6cwt MTPLM 1477kg/29.1cwt Awning 9.28m/30'5" Ext. Length 7.54m/24'9" 5.93m/19'5" Int. Length MRO 1558kg/30.7cwt MTPLM 1714kg/33.7cwt Awning 10.30m/33'10" 7.54m/24'9" Ext. Length 5.93m/19'5" Int. Length MRO 1545kg/30.4cwt MTPLM 1701kg/33.5cwt Awning 10.30m/33'10" Ext. Length 7.54m/24'9" 5.93m/19'5" Int. Length MRO 1530kg/30.1cwt MTPLM 1686kg/33.2cwt 10.30m/33'10" Awning





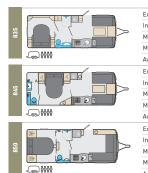


The whole structure is knitted together with bonding and fixing screws, creating an incredibly strong yet flexible caravan body designed to absorb the forces of motion.



Ligance Eugenee

### ELEGANCE



Ext. Length 7.98m/26'2" 6.36m/20'10" Int. Length MRO 1775kg/34.9cwt 1976kg/38.9cwt MTPLM Awning 10.49m/34'5" Ext. Length 7.98m/26'2" 6.36m/20'10" Int. Length 1740kg/34.3cwt MRO MTPLM 1941kg/38.2cwt 10.49m/34'5" Awning 7.98m/26'2" Ext. Length 6.36m/20'10" Int. Length 1770kg/34.8cwt MRO MTPLM 1971kg/38.8cwt 10.49m/34'5" Awning









8'1" WIDE

Indulgence and luxury continue to be Elegance's watchwords, from the contemporary new exterior graphics and SMART construction, to the exquisite new Ultraleather® Brisa soft furnishing scheme.


The 2022 range is exclusively available in three 8ft-wide models, now more refined and superbly equipped than ever.







At Swift we cut and laminate furniture panels in house, before skilled cabinet makers fix them together in readiness to be fitted.



### TOURING CARAVAN FEATURES

#### All Swift touring caravans include:

- SMART construction system with 'PURe' timberless framing that's impervious to water
- Tough and durable GRP outer shell, which includes a hail resistant roof
- GRP front and rear panels
- Cold chamber tested to achieve grade three status for all year round use
- AL-KO chassis AKS stabiliser
- Receiver for AL-KO secure wheel lock
- Alloy wheels
- Full width gas locker to ensure easy access and manoeuvrability of two gas bottles
- Panoramic sunroof\*
- Heki rooflights
- Directional TV aerial
- Cycle rack fixing bars
- Dometic and Thetford appliances, including fridge, oven and hob
- Low-energy LED lighting throughout
- Ecocamel Jetstorm showerhead to create a powerful shower with less water
- Grade 5 fabrics that exceeds domestic standard for light fastness, rub and material pilling
- Removable and bleachable carpets
- Twin track curtains for complete privacy
- Positive locker catches for secure storage
- Front storage chest with pull out table\*\*
- Freestanding table
- Beech sprung bed slats for increased comfort
- Exclusive Duvalay mattress on all fixed beds
- Bed slats retained on track (standard width models) or Accuride system (8ft-wide models) on non-fixed beds
- 10 year manufacturer-backed warranty
- Exclusive Supersure Insurance offering

\*Excludes Sprite Compact \*\*Model specific ^Subject to annual subscription ^^Not supplied when E&P levelling option is selected

Additional Key FeaturesAdditional/Upgraded Key Features to SpriteAdditional/Upgraded Key Features to ChallengerAdditional/Upgraded Key Features to Conqueror• Langholme soft furnishing scheme• Coyote soft furnishing scheme • Stylish locker doors with colour accents• Zinc soft furnishing scheme • Swift Command control panel • Swift Command tracker^• NEW Ultraleather® Bris furnishing scheme • Swift Command tracker^• User-friendly 12V control panel with battery selection, battery state, lighting control and water pump circuit control• NEW adjustable LED spotlights with USB points• NEW adjustable LED spotlights with USB points• NEW adjustable LED spotlights or plate• NEW adjustable LED spotlights • Additional 230V sockets • Conpoing board and removable extension drainer• NEW adjustable LED spotlights • NEW adjustable LED spotlights • Suff Command tracker^• NEW Alde underfloor he • NEW Alde underfloor he • NEW Alde users in bed • Additional premium spec · bedroom• FM/AM radio with USB and auxiliary input• Copping board and removable extension drainer • NEW bathroom onniver• NEW kitchen extractor h • NEW stylish chrome kitc • NEW bathroom onniver • NEW bathroom onniver • NEW shaving socket
schemeStylish locker doors with colour accentsSwift Command control panel Swift Command tracker^furnishing scheme• Truma heating and hot water system• Alde heating and hot water system• Swift Command tracker^• NEW Alde underfloor he Swift Command tracker^• User-friendly 12V control panel with battery selection, battery state, lighting control and water pump circuit control• NEW adjustable LED spotlights with USB points• LED feature lighting • Ontoured cushioning and sumptuous fabrics for increased hot plate• NEW Alde sensor in bed • Additional 230V sockets• FM/AM radio with USB and auxiliary input• 3-burner gas hob and electric hot plate• Ontoured cushioning and sumptuous fabrics for increased comfort• NEW kitchen extractor h • NEW stylish chrome kitchen extension drainer• NEW under locker USB points • S-burner gas hob with separate oven and grill• Kitchen acrylic splashback • Swift AirWave bedding• Kitchen omnivent• Removable extension drainer• Swift AirWave bedding• Kitchen omnivent• NEW shaving socket
<ul> <li>Tri-foam cushioning for seating and sleeping comfort</li> <li>Pleated blinds and flyscreens to all windows</li> <li>Blinds and flyscreens to all windows</li> <li>Ventilated microwave oven</li> <li>Pleated blinds and flyscreens to all windows</li> <li>Soft close drawers and upper locker doors</li> <li>100W solar panel</li> <li>AL-KO trailer control (ATC)</li> <li>AL-KO secure wheel lock</li> <li>Truma mains water line</li> <li>Key fob operated, passive infrared alarm system with tilt and leg steady sensor</li> <li>Soft close drawers and upper locker doors</li> <li>Soft close drawers and upper locker door</li></ul>









A CALL AND A LEVEL







The exciting, sporty, fun and stylish compact crossover camping vehicle created for life's adventurers.

Whether you are seeking adrenaline fuelled, fast paced activities, or just enjoy getting off the beaten track to explore the wilderness, Basecamp is the perfect place to rest and refuel, ready for your next big adventure.

Compact in size and lighter in weight to traditional caravans, Basecamp can be towed by most family cars and is easier to manoeuvre.



SCAN FOR MORE



Find out more at swiftbasecamp.co.uk

# **INSURE YOUR SMILES**

Exclusive insurance for Swift caravans. Take advantage of wide cover backed by a leading UK insurer RSA. Grab big savings for many of Swift's standard fit security devices.

Call **01422 397 793** (Open 7 days) Or visit **www.supersureinsurance.co.uk** 

Supersure is arranged and administered by Caravan Guard Limited. Caravan Guard Limited is authorised and regulated by the Financial Conduct Authority



**VIEW & DOWNLOAD** YOUR COMPLETE RANGE **OF SWIFT BROCHURES HERE** 

**OR SCAN THE QR CODE** 



# **Our Valued Added Partners**



Constantly innovating for the best nights' sleep possible. Duvalav™'s bespoke mattresses and bedding are trusted by our customers. We fit Duvalay™'s Duvalite™ mattress as standard on all fixed beds across our caravans and motorhomes, while our holiday homes and lodges feature gloss coating for easier cleaning and an the exclusive Duvalay™ Holiday Home Collection mattress



Swift partners with Diamondbrite Leisure - leaders in paint and upholsterv protection - to help maintain your caravan or motorhome. Professionally applied at your dealership with a lifetime guarantee, it includes an exterior nano-ceramic highupholstery elixir which resists staining.



Proudly made in Sweden since 1949, Alde delivers the quietest, most comfortable heating systems for the world's explorers. We have worked with Alde since 1994 to help make our leisure vehicles feel more like home, testing our caravans and motorhomes down to minus 15°C to ensure you stay cosy no matter where the road takes you.



One of the industry's leading heating systems, Truma's combi heaters are perfect for caravans and motorhomes with their lightweight, compact structure and quiet operation, as well as efficient boost function. We fit Truma products so our customers can enjoy cold chamber-tested, Grade 3 standard heating and insulation.

The world's leading battery manufacturer, Yuasa is a long-time supplier of leisure vehicle batteries to Swift thanks to its products' high quality, long life and superior performance, powering the demands of modern lifestyles.

#### DISCLAIMER

This brochure does not constitute an offer by Swift Group Limited (Swift). Swift reserves the right to alter specifications and prices at any time as materials and conditions demand. Distributors and dealers sell Swift products on their own account and not as agents of Swift. Accordingly, they have no authority to bind Swift or to make any representation or undertaking whatsoever on behalf of Swift. All props are for photographic purposes only and are not included in the specification. Models shown may be fitted with optional extras. Issued September 2021.

