



Swift Group

Dunswell Road Cottingham East Yorkshire HU16 4JX

Tel 01482 875740 Fax 01482 840082 email enquiry@swiftgroup.co.uk

For more information visit www.swiftgroup.co.uk

Issued July 2013

Van Conversion Tech Handbook





Contents

Specifications	2
Capacities	6
Towing Capabilities	7
Jacking	8
Wiring Diagrams	9
Bulb Chart	14
Bulb Replacement	15

Peugeot Specifications

Model	Rhythm	thm Rhythm Compact		Alto
Roof Profile	Panel Van	Pane	el Van	Panel Van
Engine Power	130 HDI	110 HDI 130 HDI		130 HDI
Engine Capacity	2.2L	2.2L	2.2L	2.2L
Chassis	Boxer 335	Boxe	r 330	Boxer 335
Wheel base	4.04m/13'3"	3.45m	1/11'4"	4.04m/13'3"
Designated Passenger Seats excluding Driver	1		1	3
Berths (sleeping positions)	2		2	3
Overall Length (no ladder)	6.00m/19'8"	5.41m	1/17'9"	6.00m/19'8"
Overall Width	2.05m/6'9"	2.05r	n/6'9"	2.05m/6'9"
Overall Width (mirrors folded)	2.26m/7'5"	2.26r	n/7'5"	2.26m/7'5"
Overall Width (mirrors extended)	2.51m/8'3"	2.51r	n/8'3"	2.51m/8'3"
Overall Height	2.72m/8'11"	2.72m	1/8'11"	2.72m/8'11"
Maximum Technical Permissible Laden Mass (A)	3500kg	330)0kg	3500kg
Mass in Running Order (B)	3020kg	2855kg	2870kg	3070kg
Maximum User Payload (A-B)	480kg	445kg	430kg	430kg
Unladen Weight	2755kg	2621kg	2636kg	2805kg
Essential Habitation Equipment	9kg	9kg		9kg
Thermal Insulation Grade	Three	Three		Three
Bed Sizes				
Front Double				
Front Nearside Single				
Front Offside Single				1.70m x 0.90m/0.54m / 5'7" x 2'11"/1'9"
Rear Double	1.86m x 1.88m / 6'1" x 6'2"	1.86m x 1.28i	m / 6'1" x 4'2"	1.87m x 1.19m / 6'2" x 3'11'
Rear Nearside Single	1.88m x 0.65m / 6'2" x 2'2"			
Rear Offside Single	1.88m x 0.65m / 6'2" x 2'2"			
Rear Bunk (Upper)				
Rear Bunk (Lower)				
Overcab Bed				

- NOTE: 1. The Maximum User Payload includes: a) the conventional load (this is the allowance for passengers)
- b) **essential habitation equipment** (items and fluids required for safe and proper functioning of habitation equipment)
- c) **optional equipment** (items available from the manufacturer over and above the standard specification)
- d) **personal effects** (those items not covered by the above)
- The Mass in Running Order is the mass of the unladen vehicle including a 75kg allowance for the driver plus engine coolants and 90% of the fuel tank, water tank and gas capacity.
- 3. PLEASE TAKE CARE TO ENSURE THAT YOU HAVE ALLOWED FOR THE MASSES OF ALL ITEMS YOU INTEND TO CARRY IN THE MOTOR CARAVAN, e.g. passengers, optional equipment, essential habitation equipment and personal effects, such as clothing, food, pets, bicycles, sailboards, sports equipment etc.
- WARNING UNDER NO CIRCUMSTANCES
 SHOULD THE MAXIMUM TECHNICAL PERMISSIBLE
 LADEN MASS OF THIS MOTOR CARAVAN BE
 EXCEEDED.
- * Estimated

Ja	Jazz		Forte	Carrera 4
Pane	l Van	Panel Van	Panel Van	Panel Van
110 HDI	130 HDI	130 HDI	130 HDI	130 HDI
2.2L	2.2L	2.2L	2.2L	2.2L
Boxer 330	Boxer 330	Boxer 335	Boxer 435	Boxer 335
3.45m	/11'4"	4.04m/13'3"	4.04m/13'3"	4.04m/13'3"
3	3	3	3	3
2)	3	4	2
5.41m	/17'9"	6.00m/19'8"	6.36m/20'11"	6.00m/19'8"
2.05n	1/6'9"	2.05m/6'9"	2.05m/6'9"	2.05m/6'9"
2.26n	1/7'5"	2.26m/7'5"	2.26m/7'5"	2.26m/7'5"
2.51n	1/8'3"	2.51m/8'3"	2.51m/8'3"	2.51m/8'3"
2.72m	/8'11"	2.72m/8'11"	2.72m/8'11"	2.72m/8'11"
330	0kg	3500kg	3500kg	3500kg
2880kg	2895kg	3130kg	3145kg	3076kg
420kg	405kg	370kg	355kg	424kg
2646kg	2646kg 2661kg		2939kg	2842kg
91	(g	9kg	9kg	9kg
Thi	ree	Three	Three	Three
1.90m x 1.18m	n / 6'3" x 3'10"		1.80m x 1.22m / 5'11" x 4'0"	
		1.70m x 0.90m/0.54m / 5'7" x 2'11"/1'9"	1.70m x 0.90m/0.54m / 5'7" x 2'11" / 1'9"	
		1.83m x 1.35m / 6'0" x 4'5"	1.86m x 1.20m / 6'1" x 3'11"	1.82m x 1.35m / 6'0" x 4'5"

2

Fiat Auto Specifications

Model	Rhythm	Rhythm Compact	Alto
Roof Profile	Panel Van	Panel Van	Panel Van
Engine Power	130 MJT Auto	130 MJT Auto	130 MJT Auto
Engine Capacity	2.3L	2.3L	2.3L
Chassis	Ducato 35L	Ducato 33Q	Ducato 35L
Wheel base	4.04m/13'3"	3.45m/11'4"	4.04m/13'3"
Designated Passenger Seats excluding Driver	1	1	3
Berths (sleeping positions)	2	2	3
Overall Length (no ladder)	6.00m/19'8"	5.41m/17'9"	6.00m/19'8"
Overall Width	2.05m/6'9"	2.05m/6'9"	2.05m/6'9"
Overall Width (mirrors folded)	2.26m/7'5"	2.26m/7'5"	2.26m/7'5"
Overall Width (mirrors extended)	2.51m/8'3"	2.51m/8'3"	2.51m/8'3"
Overall Height	2.72m/8'11"	2.72m/8'11"	2.72m/8'11"
Maximum Technical Permissible Laden Mass (A)	3500kg	3300kg	3500kg
Mass in Running Order (B)	3037kg	2887kg	3087kg
Maximum User Payload (A-B)	463kg	413kg	413kg
Unladen Weight	2772kg	2653kg	2822kg
Essential Habitation Equipment	9kg	9kg	9kg
Thermal Insulation Grade	Three	Three	Three
Bed Sizes			
Front Double			
Front Nearside Single			
Front Offside Single			1.70m x 0.90m/0.54m / 5'7" x 2'11"/1'9"
Rear Double	1.86m x 1.88m / 6'1" x 6'2"	1.86m x 1.28m / 6'1" x 4'2"	1.87m x 1.19m / 6'2" x 3'11'
Rear Nearside Single	1.88m x 0.65m / 6'2" x 2'2"		
Rear Offside Single	1.88m x 0.65m / 6'2" x 2'2"		
Rear Bunk (Upper)			
Rear Bunk (Lower)			
Overcab Bed			

Jazz	Accent	Forte	Carrera 4
Panel Van	Panel Van	Panel Van	Panel Van
130 MJT Auto	130 MJT Auto 130 MJT Auto		130 MJT Auto
2.3L	2.3L	2.3L	2.3L
Ducato 33Q	Ducato 35L	Ducato 35L	Ducato 35L
3.45m/11'4"	4.04m/13'3"	4.04m/13'3"	4.04/13'3"
3	3	3	3
2	3	4	2
5.41m/17'9"	6.00m/19'8"	6.36m/20'11"	6.00/19'8"
2.05m/6'9"	2.05m/6'9"	2.05m/6'9"	2.05m/6'9"
2.26m/7'5"	2.26m/7'5"	2.26m/7'5"	2.26m/7'5"
2.51m/8'3"	2.51m/8'3"	2.51m/8'3"	2.51m/8'3"
2.72m/8'11"	2.72m/8'11"	2.72m/8'11"	2.72/8'11"
3300kg	3500kg	3500kg	3500kg
2912kg	3147kg	3122kg	3093kg
388kg	353kg	378kg	407kg
2678kg	2882kg	2916kg	2859kg
9kg	9kg	9kg	9kg
Three	Three	Three	Three
1.90m x 1.18m / 6'3" x 3'10"		1.80m x 1.22m / 5'11" x 4'0"	
	1.70m x 0.90m/0.54m / 5'7" x 2'11"/1'9"	1.70m x 0.90m/0.54m / 5'7" x 2'11" / 1'9"	
	1.83m x 1.35m / 6'0" x 4'5"	1.86m x 1.20m / 6'1" x 3'11"	1.82m x 1.35m / 6'0" x 4'5"

The Mass in Running Order is the mass of the unladen vehicle including a 75kg allowance for the driver plus engine coolants and 90% of the fuel tank, water tank and gas capacity.

3. PLEASE TAKE CARE TO ENSURE THAT YOU HAVE ALLOWED FOR THE MASSES OF ALL ITEMS YOU INTEND TO CARRY IN THE MOTOR CARAVAN, e.g. passengers, optional equipment, essential habitation equipment and personal effects, such as clothing, food, pets, bicycles, sailboards, sports equipment etc.

4. WARNING - UNDER NO CIRCUMSTANCES SHOULD THE MAXIMUM TECHNICAL PERMISSIBLE LADEN MASS OF THIS MOTOR CARAVAN BE EXCEEDED.

stimated

4 5

NOTE: 1. The Maximum User Payload includes: a) the conventional load (this is the allowance for passengers)

essential habitation equipment (items and fluids required for safe and proper functioning of habitation equipment)

c) **optional equipment** (items available from the manufacturer over and above the standard specification)

d) **personal effects** (those items not covered by the above)

Capacities

Water Tank Capacities

	Fresh Water Tank	Waste Water Tank	Water Heater
Jazz, Rhythm Compact, Forte, Carrera	66 litre	50 litre	10 litre
The rest	100 litre	58 litre	10 litre

Gas Capacities

	Capacity		
Forte	1 x 4.5kg plus 1 x 7kg		
The rest	2 x 7kg		

The above are recommended gas bottle sizes

NOTICE: For technical data on the base vehicle please refer to manufacturer's handbook

Towing Capabilities

Van Conversion Towing Capabilities

Model	Engine / Chassis	MTPLM	Permissible Front Axle Load	Permissible Rear Axle Load	Recommended Maximum Trailer Weight	Gross Train Weight
Rhythm	130 / LWB / ABS	3500kg	1850kg	2000kg	2500kg	6000kg
Rhythm	130 / LWB / ABS / Auto	3500kg	1850kg	2000kg	2500kg	6000kg
Rhythm Compact	110 / MWB / ABS	3300kg	1750kg	1900kg	2500kg	5800kg
Rhythm Compact	130 / MWB / ABS	3300kg	1750kg	1900kg	2500kg	5800kg
Rhythm Compact	130 / MWB / ABS / Auto	3300kg	1750kg	1900kg	2500kg	5800kg
Alto	130 / LWB / ABS	3500kg	1850kg	2000kg	2500kg*	6000kg
Alto	130 / LWB / ABS / Auto	3500kg	1850kg	2000kg	2500kg*	6000kg
Jazz	110 / MWB / ABS	3300kg	1750kg	1900kg	2500kg*	5800kg
Jazz	130 / MWB / ABS	3300kg	1750kg	1900kg	2500kg*	5800kg
Jazz	130 / MWB / ABS / Auto	3300kg	1750kg	1900kg	2500kg*	5800kg
Accent	130 / LWB / ABS	3500kg	1850kg	2000kg	2500kg*	6000kg
Accent	130 / LWB / ABS / Auto	3500kg	1850kg	2000kg	2500kg*	6000kg
Forte	130 / LWB / ABS**	3500kg	2100kg	2400kg	3000kg*	6500kg
Forte	130 / LWB / ABS / Auto***	3500kg	1850kg	2000kg	2500kg*	6000kg
Carrera 4	130 / LWB / ABS Peugeot	3500kg	1850kg	1850kg	2500kg*	6000kg
Carrera 4	130 / LWB / ABS / Auto	3500kg	1850kg	1850kg	2500kg*	6000kg

Please note that the additional weight of the tow bar and trailer nose weight increases the rear axle loading of the motor home so care should be taken that the rear axle load is not exceeded when towing.

To ensure adequate road holding, the load on the front axle, under all conditions, must not be less than 40% or more than 70% of the total weight.

Care must be taken when distributing loads. The loadings and weights above are maximums and must not be exceeded under any circumstances.

CAUTION: When fitting a towbar, it must meet certain minimum requirements as specified by Type Approval Regulations. The bar will have marked on it the approval standard (94/20/EC or 55R ECE) and the maximum download, or noseweight, that it can accept. It must fit the manufacturer's approved mounting points and must not obscure the towing vehicle's number plate.

^{*} With this vehicle configuration it will be necessary to reduce the payload carried inside the van when towing to ensure that the MTPLM and maximum axle loads are not exceeded.

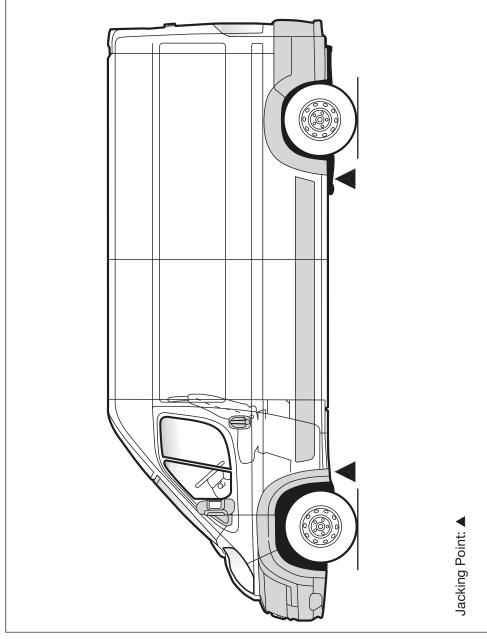
^{**} Peugeot 435 Heavy chassis

^{***} Fiat 35QL Light chassis

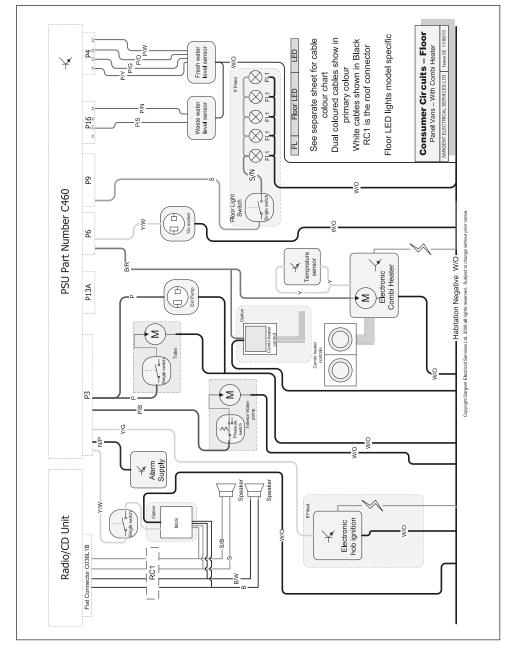
Jacking

Wiring Diagrams

Van Conversion



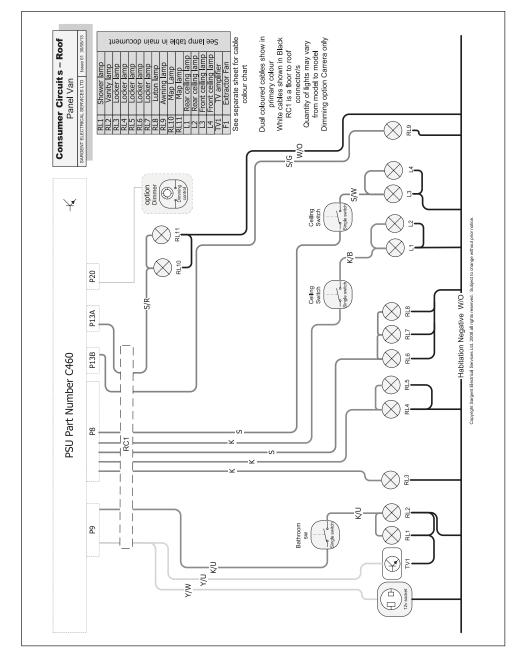
Consumer circuits floor with combi heater



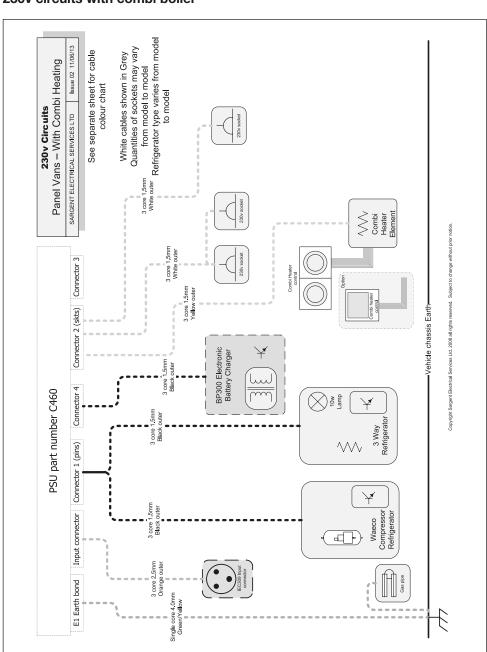
Power circuits

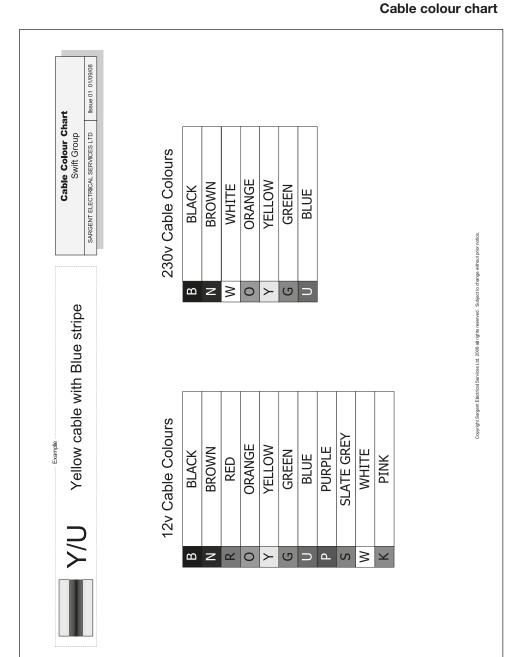
Dual coloured cables show in primary colour White cables shown in Black B-Conn refers to the battery harness connector See separate sheet for cable colour chart **Power Circuits** PSU Part Number C460 P13A **□□**)

Consumer circuits roof



230v circuits with combi boiler





Replacement instructions

Road Lights See Fiat or Peugeot manual Interior / Other Application **Bulb Reference Bulb Rating** Locker spotlights, LED 12v LED FEM0854 complete lamp China locker light 500mm cold cathode 4.5W light 12v 4.5W CCFL Complete lamp on 'swan neck' 12v LED B-pillar map reading lamps flexible arm 12v LED Awning lamp, LED FEM 0945 LED complete unit Ceiling light, round, recessed FEM0857 LED complete lamp 12V LED Over locker lights & pelmet lights FEM1214 flexible LED light strip 12V I FD (cut to length) FEM1214 flexible LED light strip 12V LED Illuminated panel back lighting (cut to length) Walkway single LED lights, FEM0993 LED complete unit 12v LED black surround Downlighter, ceiling panel, FEM0993 LED complete unit 12v LED black surround Downlighter chrome FEM1189 LED complete unit 12V LED Bathroom downlighter, large, chrome Halogen capsule bulb GU4 12v 5W

Note: Not all lights feature on all models within a range

ROAD LIGHTING, PANEL VAN REAR LIGHT CLUSTER ACCESS

REAR ROAD LIGHT CLUSTERS

Bulb access is from the rear of the cluster. Please see the Fiat handbook for specific details of the clusters and individual lights contained within them.

The rear road light clusters are secured to the rear of the motorhome via nuts located on the rear of the cluster. To access these fixing nuts, an internal panel must be removed.

Two angled panels can be found at the rear of the motorhome, close to the rear door hinges. In the upper sections of these panels, a removable section exists (the removable panel may also house remote thermostats, light switches etc).

To remove the panel, first locate single screw cover caps at the top of the panel, using a flat bladed screwdriver or similar. Removing the screws will then allow the panel to be pulled up away from the corner of the vehicle, exposing a void with access to the rear of the lamp clusters.

Reverse the procedure and push fit the screw cover cap back into place once complete.

ROAD LIGHTING, FRONT OF VEHICLE

Please see the information contained within the Fiat or Peugeot handbook for details of access to headlight or side repeater bulbs.

14 15