



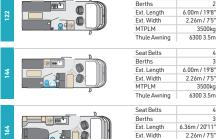


Featuring the new Fiat Series 8
Ducato panel van in 'on-trend'
Lanzarote Grey with stylish
graphics scheme, the Select
range makes a real statement
this year. For maximum versatility
wherever the adventure takes
you, Select is ready to tackle
everyday use, sport, relaxing
holidays or business.



SCAN FOR MORE

SELECT



Seat Belts

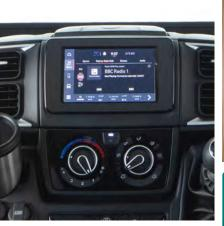
MTPLM



eat Belts	4
Berths	4
xt. Length	6.36m / 20'11"
xt. Width	2.26m / 7'5"
UTPLM	3500kg
hule Awning	6300 3.5m

3500kg







At every step of production we follow detailed engineering plans displayed on workstation monitors to ensure accuracy and consistency.







Astunning **NEW** exterior style with cab in Lanzarote Grey and complementary graphics, Select Compact is a slim-line motorhome offering nimble versatility with coachbuilt quality, and that packs a punch from the all **NEW** FIAT Series 8 Euro 6D Final 2.2l engine through to a boosted specification including all **NEW** dashboard.





SELECT COMPACT



Seat Belts	4
Berths	2
Ext. Length	5.99m / 19'8"
Ext. Width	2.26m / 7'5"
MTPLM	3300kg
Thule Awning	4200 3.0m



I hule Awning	4200 3.0m
Seat Belts	4
Berths	4
Ext. Length	5.99m / 19'8"
Ext. Width	2.26m / 7'5"
MTPLM	3300kg
Thule Awning	4200 3.0m





4
2
6.65m / 21'10"
2.26m / 7'5"
3300kg
4200 3.0m



4
2
6.65m / 21'10"
2.26m / 7'5"
3300kg
4200 3.0m













An ideal first motorhome, primarily designed for adventurous families, Edge presents an excellent level of standard specification. This year, it's boosted further with the **NEW** Fiat Series 8 cab, which features a **NEW** 5 inch colour display with DAB radio, USB and Bluetooth, plus the **NEW** optional Expedition Grey cab.

SCAN FOR MORE

Prototype model: dashboard display screen size shown is different to production model.

	Seat Belts	4	
		Berths	- 4
		Ext. Length	6.75m / 22'2"
		Ext. Width	2.39m / 7'10"
		MTPLM	3500kg
	· ·	Thule Awning	4200 3.5m
		Seat Belts	6
		Berths	6
		Ext. Length	7.32m / 24'0"
		Ext. Width	2.39m / 7'10"
		MTPLM	3650kg
		Thule Awning	4200 3.5m
	~ .	Seat Belts	6
		Berths	6
		Ext. Length	7.32m / 24'0"
		Ext. Width	2.39m / 7'10"
		MTPLM	3500kg
	В	Thule Awning	4200 3.5m
87	` .	Seat Belts	6
		Berths	6
		Ext. Length	7.32m / 24'0"
		Ext. Width	2.39m / 7'10"
		MTPLM	3500kg
	Thule Awning	4200 3.5m	

Seat Belts Berths Ext. Length

Ext. Width

MTPLM

7.32m / 24'0"

2.39m / 7'10"













Escape is redefined and completely restyled for a more contemporary look. Presenting premium finishes, lighter textiles, and streamlined new furniture with high-gloss cream lockers and textured metal inlay. Escape is an exquisite motorhome range designed for those seeking refinement and utility from boutique style washrooms, to a spacious garage area and innovative features.





ESCAPE


	* .	Seat Belts	4
	099	Berths	4
9		Ext. Length	6.99m / 22'11"
3		Ext. Width	2.37m / 7'9"
		MTPLM	3500kg
		Thule Awning	4200 4.0m
	~ .	Seat Belts	4
		Berths	4
799	Garage Caracita Carac	Ext. Length	7.84m / 25'9"
3		Ext. Width	2.37m / 7'9"
		MTPLM	3500kg
		Thule Awning	4200 4.5m
674		Seat Belts	4
		Berths	4
		Ext. Length	8.22m / 27'0"
		Ext. Width	2.37m / 7'9"
		MTPLM	4500kg
		Thule Awning	4200 4.5m
		Seat Belts	5
789		Berths	6
		Ext. Length	7.84m / 25'9"
		Ext. Width	2.37m / 7'9"
		MTPLM	3500kg
	- 0		











4200 4.5m

7.84m / 25'9"

2.37m / 7'9"

3500kg

Thule Awning Seat Belts

Ext. Length

Ext. Width MTPLM





The all **NEW** Swift Kon-Tiki enjoys an inspired transformation for 2022. Exquisitely designed with an imposing aspect, its status as the pinnacle of motorhome luxury is assured.

Inside is all about glamour, with sleek lines, impeccable finishes and atmospheric lighting.
A feeling of prestige is evoked throughout by refined touches embodied by the tactile Ultraleather® Brisa soft furnishing scheme,



SCAN FOR MORE

Please note that the images used are concept images, and as such maybe subject to change.

KON-TIKI

		Seat Belts	
	Berths		
764		Ext. Length	7.84m / 25'9
7		Ext. Width	2.38m / 7'10
		MTPLM	4500kg
		Thule Awning	4200 4.5n
	- % 0	Seat Belts	
		Berths	
7.7		Ext. Length	8.22m / 27'0
7		Ext. Width	2.38m / 7'10
		MTPLM	4500kg
		Thule Awning	4200 4.5n
		Seat Belts	
		Berths	
784		Ext. Length	7.84m / 25'9
7		Ext. Width	2.38m / 7'10
	-	MTPLM	4500kg
		Thule Awning	4200 4.5n
		Seat Belts	
		Berths	
75		Ext. Length	7.84m / 25'9
7	2	Ext. Width	2.38m / 7'10
		MTPLM	4500kg
		Thule Awning	4200 4.5m
		Seat Belts	!
		Berths	
874		Ext. Length	8.96m / 29'5
80		Ext. Width	2.38m / 7'10
		MTPLM	5000kg
		Thule Awning	4200 4.5m
	, ,	Seat Belts	
		Berths	
884		Ext. Length	8.96m / 29'5
-		Ext. Width	2.38m / 7'10
	0	MTPLM	5000kg
		Thule Awning	4200 4.5m
		Seat Belts	
		Berths	
894	F45 APR	Ext. Length	8.96m / 29'5
Φ.		Ext. Width	2.38m / 7'10
		MTPLM	5000kg
		Thule Awning	4200 4.5m



MOTORHOME FEATURES

All Swift motorhomes include:

- SMART construction system with 'PURe' timberless framing that's impervious to water ~
- Tough and durable GRP outer shell, which includes a hail resistant roof ~
- Grade 3 classification through cold chamber testing for all year round use
- 10 year manufacturer-backed warranty ~
- Fiat Series 8 chassis cab/van
- Euro 6D Final 2.2 litre engine
- Steering wheel controls
- Steering wheet contin
- Cab air conditioningCruise control
- Alloy wheels*
- Attoy Wricets
- Built in microwave with digital controls ~
- Exclusive Duvalay mattress on all fixed beds
- Enroute heating and water heating*
- One key fob central locking system to all exterior doors (except garage)*
- Directional TV aerial
- ~Except Select
- *Except Edge
- ^ Subject to annual subscription
 Est = Estimate

KEY FEATURES BY RANGE

Select

- 140bhp engine
- 100W solar panel
- External BBQ point
- External shower point
- Thetford oven & grill,
 3-burner gas hob (122 and
 184) & Smev mini grill and
 2-burner hob (144, 164)
- Dometic 85l fridge
- Truma Combi hot water and heating
- 7" touchscreen colour cab display with Apple Carplay™ and Android Auto™
- Reversing sensors
- Flyscreen on sliding door
- Fixed panoramic glass sunroof
- Thule awning

Select Compact

- 120bhp engine
- Compact 2.26m wide bodyshell (mirrors folded)
- Thetford oven & grill,
 3-burner gas hob and
 electric hot plate
- Dometic 85l fridge
- Truma Combi hot water and heating
- 7" touchscreen colour cab display with Apple Carplay™ and Android Auto™
- Reversing camera

Edge

- 120bhp engine
- Thetford oven & grill, 3-burner gas hob and electric hot plate
- Dometic 85l fridge
- Truma Combi hot water and heating
- 5" colour cab display screen
- Reversing sensors
- Optional Expedition Grey cab

Escape


- 140bhp engine
- LED automotive style swiping rear indicator lights
- 100W solar panel
- Rear garage with lighting, heating, sockets and hanging provision
- Front parallel lounge with fold-down Aguti travelling seats incorporating ISOfix
- Thetford Triplex oven & grill, plus a 3-burner gas hob with electric hotplate
- Dometic 133l fridge
- Mapa electric rise and fall table
- Rise and fall rear island bed to provide greater storage when travelling (694)
- Dedicated shower cubicle
- Truma Combi hot water and heating
- 7" touchscreen colour cab display with Apple Carplay™ and Android Auto™
- AL-KO chassis

Kon-Tiki

- 160bhp engine
- LED automotive style swiping rear indicator lights
- 100W solar panel (2 x 100W on 874, 884 & 894)
- External 230v socket
- External BBQ point
- External shower point
- Two pull-out underfloor pannier lockers
- Twin reversing cameras
- 10" touchscreen colour cab display incorporating Fiat Sat Nav
- Built in Wi-Fi
- Front parallel lounge with fold-down Aguti travelling seats incorporating ISOfix
- Thetford thermostatic oven & grill, 3-burner hob and electric hotplate
- Dometic 133l fridge (764, 774, 784 & 794) or 177l fridge (874, 884 & 894)
- Mapa electric rise and fall table
- Rise and fall rear island bed to provide greater storage when travelling (794 & 894)
- Dedicated shower cubicle
- Alde zonal wet central heating
 & hot water
- AL-KO chassis
- Thule awning
- Swift Command control system and Tracker^







Our Valued Added Partners







Constantly innovating for the best nights'

mattresses and bedding are trusted by our

customers. We fit Duvalay™'s Duvalite™

mattress as standard on all fixed beds

across our caravans and motorhomes,

the exclusive Duvalay™ Holiday Home

Collection mattress

sleep possible. Duvalav™'s bespoke





Swift partners with Diamondbrite Leisure - leaders in paint and upholstery protection - to help maintain your caravan or motorhome. Professionally applied at your dealership with a lifetime guarantee, it includes an exterior nano-ceramic highwhile our holiday homes and lodges feature gloss coating for easier cleaning and an upholstery elixir which resists staining.

Diamondbrite LEISURE



Proudly made in Sweden since 1949, Alde delivers the quietest, most comfortable heating systems for the world's explorers. We have worked with Alde since 1994 to help make our leisure vehicles feel more like home, testing our caravans and motorhomes down to minus 15°C to ensure you stay cosy no matter where the road takes you.





One of the industry's leading heating systems, Truma's combi heaters are perfect for caravans and motorhomes with their lightweight, compact structure and quiet operation, as well as efficient boost function. We fit Truma products so our customers can enjoy cold chamber-tested, Grade 3 standard heating and insulation.

The world's leading battery manufacturer, Yuasa is a long-time supplier of leisure vehicle batteries to Swift thanks to its products' high quality, long life and superior performance, powering the demands of modern lifestyles.

DISCLAIMER

This brochure does not constitute an offer by Swift Group Limited (Swift). Swift reserves the right to alter specifications and prices at any time as materials and conditions demand. Distributors and dealers sell Swift products on their own account and not as agents of Swift. Accordingly, they have no authority to bind Swift or to make any representation or undertaking whatsoever on behalf of Swift. All props are for photographic purposes only and are not included in the specification. Models shown may be fitted with optional extras. Issued October 2021.

